
We updated our RSA SSH host key

At approximately 05:00 UTC on March 24, out of an abundance of caution, we replaced our RSA SSH host key used to secure Git operations for GitHub.com.



Author



Mike Hanley

March 23, 2023







At approximately 05:00 UTC on March 24, out of an abundance of caution, we replaced our RSA SSH host key used to secure Git operations for GitHub.com. We did this to protect our users from any chance of an adversary impersonating GitHub or eavesdropping on their Git operations over SSH. This key does not grant access to GitHub's infrastructure or customer data. This change only impacts Git operations over SSH using RSA. Web traffic to GitHub.com and HTTPS Git operations are not affected.

Only GitHub.com's RSA SSH key was replaced. No change is required for ECDSA or Ed25519 users. Our keys are documented here.

What happened and what actions have we taken?

This week, we discovered that GitHub.com's RSA SSH private key was briefly exposed in a public GitHub repository. We immediately acted to contain the exposure and began investigating to understand the root cause and impact. We have now

completed the key replacement, and users will see the change propagate over the next thirty minutes. Some users may have noticed that the new key was briefly present beginning around 02:30 UTC during preparations for this change.

Please note that this issue was not the result of a compromise of any GitHub systems or customer information. Instead, the exposure was the result of what we believe to be an inadvertent publishing of private information. We have no reason to believe that the exposed key was abused and took this action out of an abundance of caution.

What you can do

If you are using our ECDSA or Ed25519 keys, you will not notice any change and no action is needed.

If you see the following message when connecting to GitHub.com via SSH, then read onward.

If you see the above message, you'll need to remove the old key by running this command:

```
$ ssh-keygen -R github.com
```

Or manually updating your ~/.ssh/known_hosts file to remove the old entry.

Then, you can manually add the following line to add the new RSA SSH public key entry to your ~/.ssh/known_hosts file:

```
\label{thm:com:sh-rsa} {\tt AAAAB3NzaC1yc2EAAAADAQABAAABgQCj7ndNxQowgcQnjshcLrqPEiiphnt+VTTvDP6mHBL9j1aNUkY4Ue1gvwn(Compared to the compared t
```

Or automatically update GitHub.com's RSA SSH key in your ~/.ssh/known_hosts, by running the following in your terminal:

```
ssh-keygen -R github.com

curl -L https://api.github.com/meta | jq -r '.ssh_keys | .[]' | sed -e 's/^/github.com /' >> ~/.ssh/knowr
```

You can verify that your hosts are connecting via our new RSA SSH key by confirming that you see the following fingerprint:

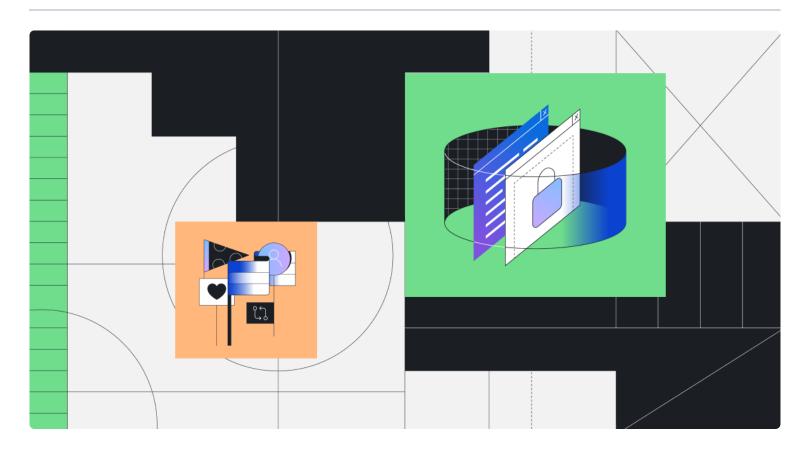
```
SHA256:uNiVztksCsDhccOu9e8BujQXVUpKZIDTMczCvj3tD2s
```

GitHub Actions users may see failed workflow runs if they are using actions/checkout with the ssh-key option. We are updating the actions/checkout action in all our supported tags, including @v2, @v3, and @main. If you pin the action to a

commit SHA and use the ssh-key option, you'll need to update your workflow. You can read more about this process in our official documentation for Actions security hardening.

For more information, please visit our official documentation on GitHub's SSH public key fingerprints.

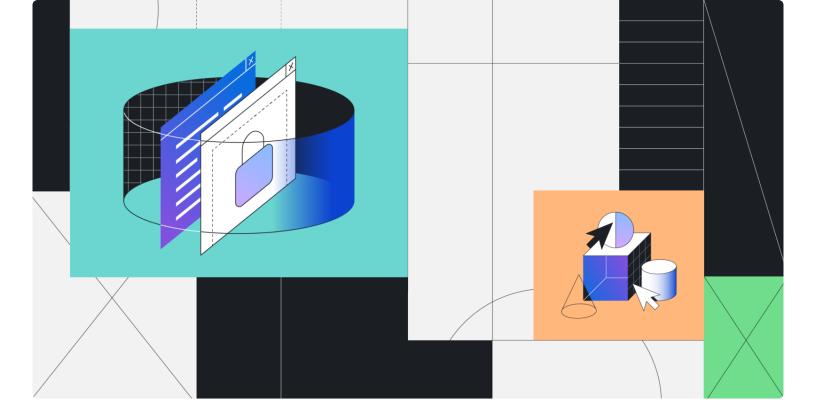
Related posts



Build a secure code mindset with the GitHub Secure Code Game

Writing secure code is as much of an art as writing functional code, and it is the only way to write quality code. Learn how our Secure Code Game can provide you with hands-on training to spot and fix security issues in your code so that you can build a secure code mindset.


Joseph Katsioloudes



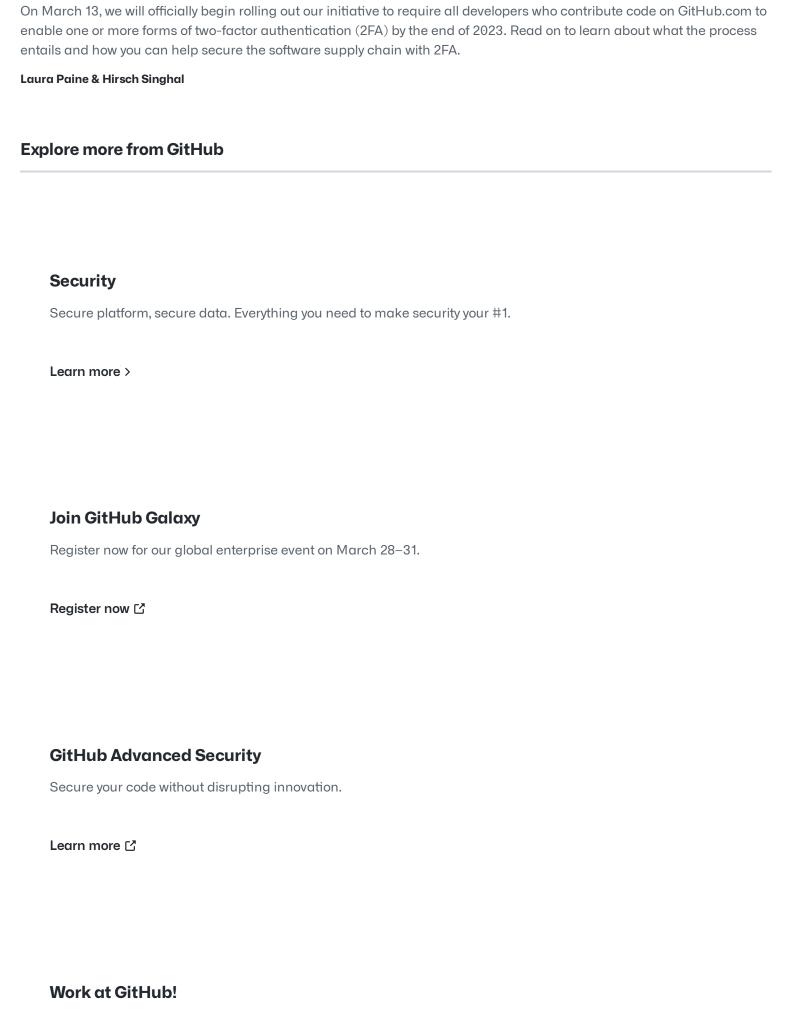
Introducing GitHub vulnerability management integrations for security professionals

Learn about using GitHub Advanced Security alerts with vulnerability management tools. Check out the integrations and learn about how to get started.

Alexander De Michieli & Griffin Ashe



Raising the bar for software security: GitHub 2FA begins March 13



Check out our current job openings.

Subscribe to The GitHub Insider

A newsletter for developers covering techniques, technical guides, and the latest product innovations coming from GitHub.

Your email address

Yes please, I'd like GitHub and affiliates to use my information for personalized communications, targeted advertising and campaign effectiveness. See the GitHub Privacy Statement for more details.

>

Product	Platform	Support	Company
Features	Developer API	Docs	About
Security	Partners	Community Forum	Blog
Enterprise	Atom	Training	Careers
Customer Stories	Electron	Status	Press
Pricing	GitHub Desktop	Contact	Shop

Resources

